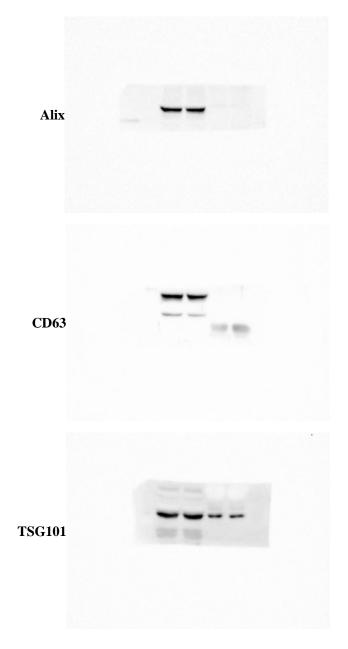

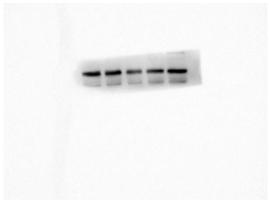
Original Western Blot for exosome characterization



Original Western Blot of RYK expression

RYK





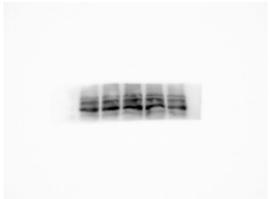
β-actin



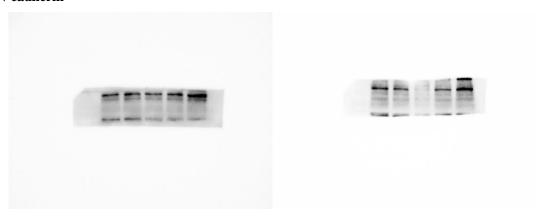
Original Western Blot of EMT-related protein expression

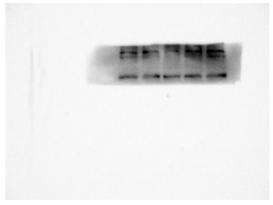
E-cadherin





N-cadherin






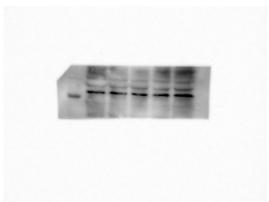
β-actin



Original Western Blot of pathway-associated protein expression

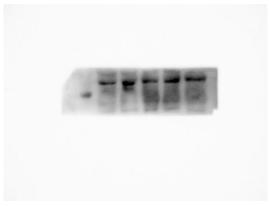
Phosphorylated JNK (p-JNK)



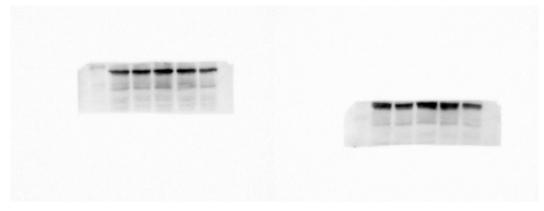


Phosphorylated c-Jun (p-c-Jun)





ZEB1





β-actin

