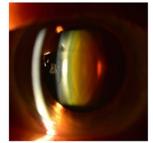
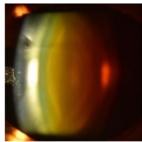
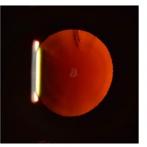
Figure S3. Examples for results of the Region Detection Network (RDN) for slit-lamp and reto-illumination images. RDN automatically find the cataract region of images and discard the unnecessary information, which interferes with the network's prediction.



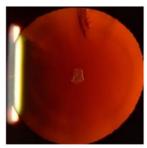
Before RDN



After RDN



Before RDN



After RDN